Part 5 SPEAKING

Карточка участника

Set 1 Student 1

PREPARATION: Prepare a presentation

You are given 15 minutes to get prepared. During the preparation time use photos from Set 1.

PRESENTATION: Make your own presentation and discuss your partner's presentation

Task 1

You are "the editor of *Nature* magazine". Listen to the presentation of your partner "a photographer", ask your partner 2 QUESTIONS to get ADDITIONAL INFORMATION not mentioned in the presentation.

(Dialogue; Time: 2 minutes)

Task 2

Now you are "a photographer" and you have taken 3 photos (Set 1). Your task is to tell 3 stories about them in an entertaining way to convince "the editor of *Nature* magazine" (your partner) to publish them in the magazine.

Tell about


1. some peculiarities and details of the events in the pictures,


2. the place of the events (area),

3. how you managed to take the pictures

(Monologue; Time: 2 minutes)

Then answer 2 QUESTIONS of your partner.





Part 5 SPEAKING

Карточка участника

Set 1 Student 2

PREPARATION: Prepare a presentation

You are given 15 minutes to get prepared. During the preparation time use photos from Set 1.

PRESENTATION: Make your own presentation and discuss your partner's presentation

Task 1

Now you are "a photographer" and you have taken 3 photos (Set 1). Your task is to tell 3 stories about them in an entertaining way to convince "the editor of *Nature* magazine" (your partner) to publish them in the magazine.

Tell about

- 1. some peculiarities and details of the events in the pictures,
- 2. the place of the events (area),

3. how you managed to take the pictures

(Monologue; Time: 2 minutes)

Then answer 2 QUESTIONS of your partner.

(Dialogue; Time: 2 minutes)

Task 2

You are **"the editor of** *Nature* **magazine**". Listen to the presentation of your partner **"a photographer"**, ask your partner **2 QUESTIONS** to get **ADDITIONAL INFORMATION** not mentioned in the presentation.





Part 5 SPEAKING

Карточка участника

Set 2 Student 1

PREPARATION: Prepare a presentation

You are given 15 minutes to get prepared. During the preparation time use photos from Set 2.

PRESENTATION: Make your own presentation and discuss your partner's presentation

Task 1

You are **"the editor of** *Nature* **magazine**". Listen to the presentation of your partner **"a photographer"**, ask your partner **2 QUESTIONS** to get **ADDITIONAL INFORMATION** not mentioned in the presentation.

(Dialogue; Time: 2 minutes)

Task 2

Now you are "a photographer" and you have taken 3 photos (Set 2). Your task is to tell 3 stories about them in an entertaining way to convince "the editor of *Nature* magazine" (your partner) to publish them in the magazine.

Tell about


1. some peculiarities and details of the events in the pictures,

2. the place of the events (area),

3. how you managed to take the pictures

(Monologue; Time: 2 minutes)

Then answer 2 QUESTIONS of your partner.





Part 5 SPEAKING

Карточка участника

Set 2 Student 2

PREPARATION: Prepare a presentation

You are given 15 minutes to get prepared. During the preparation time use photos from Set 2.

PRESENTATION: Make your own presentation and discuss your partner's presentation

Task 1

Now you are "a photographer" and you have taken 3 photos (Set 2). Your task is to tell 3 stories about them in an entertaining way to convince "the editor of *Nature* magazine" (your partner) to publish them in the magazine.

Tell about

1. some peculiarities and details of the events in the pictures,

2. the place of the events (area),

3. how you managed to take the pictures

(Monologue; Time: 2 minutes)

Then answer 2 QUESTIONS of your partner.

(Dialogue; Time: 2 minutes)

Task 2

You are "the editor of *Nature* magazine". Listen to the presentation of your partner "a photographer", ask your partner 2 QUESTIONS to get ADDITIONAL INFORMATION not mentioned in the presentation.



